Università degli Studi di Salerno DIPARTIMENTO DI SCIENZE ECONOMICHE E STATISTICHE

> Carlo Capuano* Giuseppe De Feo**

PRIVATIZATION IN OLIGOPOLY: THE IMPACT OF THE SHADOW COST OF PUBLIC FUNDS

WORKING PAPER 3.195

* Department of Economics, University of Naples Federico II, Complesso Universitario di Monte S.Angelo, Via Cintia, Napoli, 80126 – carlo.capuano@unina.it

** Dipartimento di Scienze Economiche e Statistiche, Università degli Studi di Salerno, Via Ponte Don Melillo, Fisciano, SA, 84085 – defeo@unisa.it

PRIVATIZATION IN OLIGOPOLY: THE IMPACT OF THE SHADOW COST OF PUBLIC FUNDS

Carlo CAPUANO¹ and Giuseppe DE FEO^2

September 2008

Abstract

The aim of this paper is to investigate the welfare effect of privatization in oligopoly when the government takes into account the distortionary effect of rising funds by taxation (shadow cost of public funds). We analyze the impact of the change in ownership not only on the objective function of the firms, but also on the timing of competition by endogenizing the determination of simultaneous (Nash-Cournot) versus sequential (Stackelberg) games. We show that, absent efficiency gains, privatization never increases welfare. Moreover, even when large efficiency gains are realized, an inefficient public firm may be preferred.

Keywords: Mixed oligopoly; Privatization; Endogenous Timing; Distortionary taxes.

JEL Classification: H2; H42; L13; L32; L33

¹Department of Economics, University of Naples Federico II, Complesso Universitario di Monte S.Angelo, Via Cintia, Napoli, 80126; E-mail: carlo.capuano@unina.it

²Dipartimento di Economia, Università di Salerno, via Ponte don Melillo, 84084 Fisciano, Italy and Department of Economics, University of Strathclyde, Sir William Duncan Building, 130 Rottenrow, Glasgow G4 0GE, UK. E-mail: defeo@unisa.it We wish to thank Jean Hindriks, Rabah Amir, Paul Belleflamme, Vincent Vannetelbosch, Pierre Pestieau, Francesca Stroffolini, Antonio Acconcia, Alfredo Del Monte, Oscar Amerighi, Massimo Salzano, Alessandro Petretto, Giacomo Calzolari,

1 Introduction

In the last decades of the XX century a process of liberalization and/or privatization occurred in most of the industrialized countries and, since then, public utilities are generally no longer provided by public monopolies. The motivations for this program were essentially linked to the general perception of poor performance of public monopolies and to the idea that entry of private subjects could enhance efficiency. For example, during the nineties, in Italy, in France and in UK, as in many EU countries, the public incumbent faced the entry of private competitors in many communication services. The same occurred in the production of electricity, in gas retailing and more recently in some postal services. In the same years, national (public) airlines started competing with private or foreign ones in the domestic markets. Moreover, examples of public monopolies that became mixed oligopoly can be found in a broad range of industries including railways, steel and overnightdelivery industries, as well as services including banking, home loans, health care, life insurance, hospitals, broadcasting, and education.¹ In these cases, instead of regulating a privatized monopoly, governments decided to enforce a facility-based competitions in order to achieve a so-called dynamic efficiency.²

Our investigation starts downward the liberalization process of a public monopoly, and the aim of the present work is to build a theoretical model for analyzing the welfare effect of privatization in oligopoly. Since we mainly refer to public utility markets open to competition, we consider a mixed duopoly in which firms are characterized by increasing returns to scale (with fixed and constant marginal costs) and we

Vincenzo Deniccolò and Toshihiro Matsumura. This work also benefitted from comments from seminar audiences at Universities of Bologna, Verona, Pavia, Tokyo and Lisbon. The second author gratefully acknowledges financial support from Department of Economics, University of Salerno.

This text presents research results of the Belgian Program on Interuniversity Poles of Attraction initiated by the Belgian State, Prime Minister's Office, Science Policy Programming. The scientific responsibility is assumed by the authors.

¹In industrial organization the term *mixed oligopolies* has been used to describe imperfectly competitive markets in which public firms compete with private ones.

 $^{^{2}}$ For deeper viewpoints on the role played by facility-based competition in EU and US Telecommunications liberalization and regulation processes see Taschdjian (1997) and Stehmann and Borthwick (1994).

assume that the public firm is typically less efficient than its private competitor. 3

The first novel contribution of this paper is represented by the introduction of the shadow cost of public funds in the public firm's objective function. That is, we assume that the public firm is required to take into account the distortionary effect of the taxes that are needed to cover its deficit and, in general, public expenditures. In fact, absent lump-sum tax instruments, if government rises 1 Euro from taxation, society pays $(1 + \lambda)$ Euros. Coherently, public profits, when positive, avoid an equivalent public transfer, reducing distortionary taxes.⁴ As initially analyzed in Meade (1944) and exploited in Laffont and Tirole (1986, 1993), this approach has been used to characterize public monopolies running a deficit and, more generally, regulated markets. Here we apply the same analysis to a public firm competing in a duopoly and to the effects of privatization, given that getting money for reducing public debt or distortionary taxes, is often a complementary target of privatization. The main consequence is that, taking into account the shadow cost of public funds, the public firm puts more weight on its own profits mimicking, at least partially, the behavior of a private firm.

The second contribution of this work is that we consider the effect of privatization on the timing of competition by endogenizing the determination of simultaneous (Nash-Cournot) versus sequential (Stackelberg) games. That is, the structure of the game is not assumed *a priori*, but is the result of preplay independent and simultaneous decisions by the players. In fact, in many economic situations it is often more reasonable to assume that firms choose not only what action to take, but also when to take it. Moreover, we believe that this approach is especially relevant for the analysis of privatization, given that results and policy prescriptions emerged in the literature crucially rely on the type of competition *assumed*. For example, in de Fraja and Delbono (1989) it is shown that privatization may improve welfare under Cournot competition even without efficiency gains; while, if a Stackelberg game with

³Differently from Cremer et al. (1989), the public firm's higher cost is not a neutral transfer from firm to workers belonging to the same economy but, as an X-inefficiency, it reduces any utilitarian measure of welfare.

⁴Since public firm's profit or deficit are not a neutral transfer among agents of the same economy, they ought not to be weighted as private firm's profits or consumer net surplus in the utilitarian measure of welfare, but they should be weighted $(1 + \lambda)$.

public leadership is exogenously assumed, this cannot occur.⁵ In another paper, Beato and Mas-Colell (1984) show that welfare may be higher when the public firm is the follower than when it is the leader in a Stackelberg game. In this way they provided an argument against the standard view of the so-called Second-Best literature (see, for example, Rees, 1984; Bös, 1986) that claimed the sub-optimality of the marginal-cost pricing rule.⁶

In the present work, in order to endogenize the timing of the game, we apply the model developed by Hamilton and Slutsky (1990) to the mixed oligopoly framework. In their insightful paper, the authors build an endogenous timing game by adding to the basic quantity game a preplay stage at which players simultaneously and independently decide whether to move early or late in the basic game. Therefore, the type of competition endogenously emerges in the subgame-perfect equilibrium (SPE) of this extended game. Amir and Grilo (1999) apply this model to a private duopoly showing that, in a quantity setting with strategic substitutability, Cournot equilibria always result as the SPE of the endogenous timing game. Pal (1998) addresses the issue of endogenous order of moves in a mixed oligopoly by adopting the same game structure. It is shown that sequential playing always emerges as the endogenous timing and both Stackelberg solutions are the SPE of the mixed-duopoly game. Even though after Pal (1998) other authors analyzed the endogenous timing in mixed oligopolies, there is no work, at our best knowledge, that extends this line of research to the welfare evaluation of privatization.⁷

The main results of our analysis can be summed up as follows.

With respect to the determination of the endogenous timing in mixed oligopoly, our results differ from Pal (1998), since in our model setting either Nash, or private leadership or both Stackelberg outcomes can result as subgame-perfect equilibria (SPE) of the endogenous timing game. Moreover, following the intuition of Beato and Mas-Colell (1984),

⁵The assumption of decreasing returns to scale is fundamental to their result that privatization may increases welfare. This is generally not the case of a public utility provider.

⁶See de Fraja and Delbono (1990) for a survey of these models.

⁷Matsumura (2003), Cornes and Sepahvand (2003) and Sepahvand (2004) apply the same model to international mixed oligopolies finding that public leadership may emerge as the unique SPE of the endogenous timing game.

we show that when both Stackelberg game are SPE of the endogenous timing game, private leadership is preferred by the public firm and it is indeed selected when risk-dominance is used as the equilibrium selection criterion.

This result is crucial to the evaluation of the welfare impact of privatization. In fact, differently from de Fraja and Delbono (1989), absent efficiency gains, privatization never increases welfare. Furthermore, even when large efficiency gains are realized by privatization, an inefficient public firm may still be preferred. The last result relies on the fact that only with a public firm sequential outcomes (that are always welfare superior) may be supported as SPE of the endogenous timing game. Conversely, with private-owned firms, simultaneous equilibria are always implemented.

It is worth noting that our results are obtained in a context of complete information, and under the assumption that government has the full bargaining power in the privatization process; that is, the price paid by the new private owners for the former public firm is assumed to be equal to its profit in the new (Cournot) equilibrium. This assumption drives the results in favor of privatization, since it overweights the revenue from privatization by λ in any welfare comparison.

In what follows, the next Section sets up the model. Section 3 is focused on the issue of endogenous timing in mixed oligopoly, while Section 4 is devoted to the analysis of privatization. Our conclusions are delegated to Section 5. All the proofs are collected in the Appendix.

2 The basic setting

In a static, partial equilibrium analysis, we consider the simplest setting of a mixed duopoly, where a private and a public firm, respectively labeled with i = p, g, produce a commodity and compete in a quantity game. Demand preferences are described by a linear function where intercept and slope are normalized to one:

$$p\left(q_g, q_p\right) = 1 - q_p - q_g$$

Both firms are characterized by constant marginal costs, $c_i \ge 0$, and fixed costs, $K_i \ge 0$, corresponding to irreversible investments.⁸ We

 $^{^{8}\}mathrm{We}$ consider that the assumption of increasing returns to scale is coherent with

assume that the public firm is already in the market and its fixed cost is sunk. Conversely, the private firm's fixed cost is borne only in case of producing. Moreover, the private firm's marginal cost is normalized to zero, $c_p = 0$, while the public firm's one is positive, $c_g = c \ge 0$. That means, c is an index of the public firm's inefficiency.

The private firm maximizes its profit:

$$\Pi_p \left(q_g, q_p \right) = \left(1 - q_g - q_p \right) q_p - K_p$$

The public firm maximize a utilitarian measure of welfare taking into account the shadow cost of public funds, $\lambda > 0$. This parameter is a measure of the dead-weight loss due to distortionary taxation. In particular, let S(Q) denote the consumer gross surplus, where $Q = q_p + q_g$ is the industry total output. We assume that government can choose the public firm's output level q_g and it can make a monetary transfer T to the public firm. Then, in the presence of the shadow cost of public funds, the maximization problem of the government is:

$$\max_{q_g,T} \quad W(q_p, q_g) = S(q_p + q_g) - C_g(q_g) - C_p(q_p) - \lambda T$$

such that
$$\widetilde{\Pi}_g = p(q_p + q_g)q_g - C_g(q_g) - K_g + T \ge 0$$
(1)

where $\widetilde{\Pi}_g$ is the public firm's budget including the (positive or negative) transfer T. Notice that the (participation) constraint (1) is not a hard budget balance constraint but it is compatible with operative losses when T is positive. From (1) we get

$$T = \Pi_g - [p(Q)q_g - C_g(q_g) - K_g]$$

and substituting T in the objective function we obtain:

$$\max_{q_g} \quad W = S(q_p + q_g) - C_g(q_g) - C_p(q_p) + \\ +\lambda \left(p(Q)q_g - C_g(q_g) - K_g \right) - \lambda \widetilde{\Pi}_g$$

such that
$$\widetilde{\Pi}_g \ge 0$$

the presence of a public incumbent, former monopolist, in a liberalized public utility industry. Nevertheless, the assumption decreasing return to scale is popular in the literature. For papers adopting constant marginal costs, see Cremer et al. (1989) and Martin (2004); while for papers adopting increasing marginal costs, see Beato and Mas-Colell (1984), de Fraja and Delbono (1989), Fjell and Pal (1996), Pal and White (1998), Matsumura (1998).

Since welfare is decreasing in Π_g when λ is positive, it is optimal to set $\Pi_g = 0$. Then, we have:

$$T = -\left[p(Q)q_g - C_g(q_g) - K_g\right]$$

The problem can be rewritten unconstrained as follows:

$$\max_{q_g} \quad W = S(q_p + q_g) - C_g(q_g) - C_p(q_p) + \lambda \left(p(Q)q_g - C_g(q_g) - K_g \right)$$

Defining the consumer net surplus as

$$CS(Q) = S(Q) - p(Q)(q_p + q_g)$$
(2)

and the public firm's operative profit as

$$\Pi_g \left(q_g, q_p \right) = p(Q)q_g - C_g(q_g) - K_g \tag{3}$$

the maximization problem of the government is reduced to:

$$\max_{q_g} \quad W(q_g, q_p) = CS(Q) + \prod_p (q_g, q_p) + (1 + \lambda) \prod_g (q_g, q_p) \quad (4)$$

So, the objective defined in equation (4) implies that a transfer occurs in order to guarantee the public firm's budget balance. This transfer is positive (negative) when the public firm's profits are negative (positive).

The objective function (4) can be also interpreted as a weighted average of welfare, defined as the net surplus generated in the market, and the public firm's profit, where the former is weighted by $1/(1 + \lambda)$, the latter by $\lambda/(1 + \lambda)$.

$$W(q_g, q_p) = V(q_g, q_p) + \lambda \Pi_g(q_g, q_p)$$

$$> \frac{1}{1+\lambda} V(q_g, q_p) + \frac{\lambda}{1+\lambda} \Pi_g(q_g, q_p)$$

$$where \quad V(q_g, q_p) = CS(Q) + \Pi_g(q_g, q_p) + \Pi_p(q_g, q_p)$$

$$(5)$$

We know that other works on mixed oligopoly consider a weighted average of welfare as public firm's objective function. In fact, if we had assumed a hard budget balance constraint without a public transfer, as in Cremer et al. (1989), the weight given to the public firm's profit would have been endogenous and equal to the associate Lagrangian multiplier. Alternatively, as in Hindriks and Claude (2006) the weight could be positively related to the endogenous share of a partially privatized firm owned by private investors, while as in Matsumura (1998), due to incentive problem between government and public management, in equilibrium a negative relation may occur. In the present paper the weight of the public firm's profit is exogenously correlated to the shadow costs of public funds. In our analysis, introducing λ extends the contract theory approach of public monopoly regulation to the case of (mixed) oligopoly.

The best-reply (or reaction) function of the private firm is derived, as usual, from the first order condition:

$$\frac{\partial \Pi_{p}\left(q_{g}, q_{p}\right)}{\partial q_{p}} = p\left(q_{g}, q_{p}\right) + p'\left(q_{g}, q_{p}\right)q_{p} = 0$$

In the presence of fixed costs, the private firm's reaction function ought to be truncated in the point it crosses the zero-isoprofit curve and onthe-boundary solutions can occur in equilibrium. Given the model setting, it can be written explicitly in the following way:

$$r_p(q_g) = \begin{cases} \frac{1}{2}(1-q_g) & if \quad q_g < \overline{q_g} \\ 0 & if \quad q_g \ge \overline{q_g} \end{cases}$$
(6)
where $\overline{q_g} = q_g : \Pi_p(r_p(q_g), q_g) = 0$

The public firm's first order condition can be derived from the objective (5):

$$\begin{array}{ll} \displaystyle \frac{\partial W\left(q_{g},q_{p}\right)}{\partial q_{g}} & = & \displaystyle \frac{\partial V\left(q_{g},q_{p}\right)}{\partial q_{g}} + \lambda \frac{\partial \Pi_{g}\left(q_{g},q_{p}\right)}{\partial q_{g}} \\ & = & \left[p\left(q_{g},q_{p}\right)-c\right] + \lambda \left[p\left(q_{g},q_{p}\right)-c+p'\left(q_{g},q_{p}\right)q_{g}\right] = 0 \end{array}$$

Notice that when $\lambda = 0$ public firm's output decision follows the marginal cost pricing rule, and the first term in square brackets measure its effect on total surplus (*allocative* effect). The second term is the effect on the public firm's profits, since the latter prevents the government from using distortionary taxation to raise money (we call it the *distortionary* effect). When $\lambda \to +\infty$, the public firm plays as a private (Cournot) competitor. Since there is no hard budget balance constraint and its fixed cost K_g is sunk, the public firm's reaction function is not truncated and it can be explicitly derived:

$$r_g(q_p) = \max\left\{\frac{1+\lambda}{1+2\lambda}\left(1-c-q_p\right);0\right\}$$
(7)

However, we want to focus on the case in which both firms produce strictly positive quantities when they play simultaneously; so, we provide some assumptions on the admissible set in the parameters space.

Assumption 1 The parameters c and λ belong to the subspace

$$A \subset \mathbb{R} \times \mathbb{R} = \left\{ (c, \lambda) \, | c \in \left(0, \frac{1}{2} \right) \lor \lambda \in \left[0, \overline{\lambda} \right] \right\}$$

where $\overline{\lambda}$ is a finite, reasonable value of the shadow cost of public funds.

Assumption 2 The private firm's fixed cost K_p belongs to the subspace $B \subset \mathbb{R} = [0, \overline{K}_p]$, where \overline{K}_p is smaller than the producer surplus of the private firm in any (simultaneous or sequential) equilibrium.

In Figure 1, the reaction functions are depicted. Coherently with the Assumptions 1 and 2, the intersection occurs in the interior of the parameters space where both firms produce strictly positive quantities.

An increase in λ has the effect of reducing both intercept and slope of the public firm's best-reply. When λ tends to infinite, the public firm plays as a profit maximizer.

3 Endogenous timing in a mixed duopoly

In this Section we investigate how the determination of simultaneous (Nash-Cournot) versus sequential (Stackelberg) games is the result of preplay independent and simultaneous decisions by the players.⁹

⁹Notice that in formal game-theoretical terms, Stackelberg's proposal is not to be understood as a new solution concept for one-shot games, but rather as a subgameperfect equilibrium of a two-stage game of perfect information with exogenously given first and second movers.

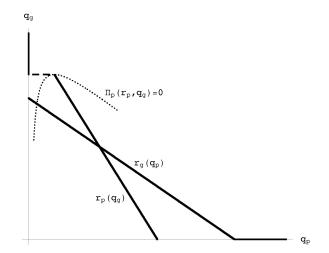


Figure 1: Firms' reaction functions

In many mixed oligopoly and privatization works, the timing of the competition (simultaneous or sequential) is generally assumed, and simultaneous playing is mostly adopted.¹⁰ Of course, this assumption is not neutral and it affects the results and the policy prescriptions on privatization. For example, without efficiency gains, in de Fraja and Delbono (1989) it is shown that privatization never improves welfare when a Stackelberg game with public leadership is played; on the contrary, privatization may be welfare improving in the simultaneous setting. Then, the welfare impact of privatization crucially depends on the assumed timing.

More recently, other works introduced the idea that the order of play should result from the players' timing decision. In particular, in a private duopoly with strategic substitutability it has been proved by Hamilton and Slutsky (1990) and by Amir and Grilo (1999) that simultaneous play emerges as the unique equilibrium of the endogenous game. Conversely, in a mixed duopoly Pal (1998) shows that sequential play always occurs in equilibrium.

 $^{^{10}}$ In Cremer et al. (1989, p. 284), the reason for using a simultaneous timing is summarized as follows: "The common use of the Nash equilibrium in industrial organization [...] suggests that this is at least as plausible as the leader-follower situations [...]."

Coherently with this approach, in order to endogenize the timing of the play, we use the game with observable delay defined by Hamilton and Slutsky (1990). In the first stage firms simultaneously and independently choose the timing of action (whether to move *early* or *late*) and then, once observing each other decision, they play the basic quantity game. The extensive form of the game is represented in Figure 2.

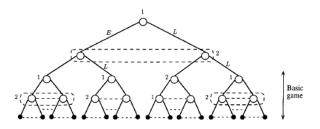


Figure 2: The extensive form of the game with observable delay (Hamilton and Slutsky, 1990)

The relevant equilibrium concept is the subgame-perfect equilibrium (SPE) and each player decides the timing of action according to the outcomes in the second stage (the basic game). Of course, none of the firms can choose the type of competition by itself, but it can only eliminate some outcome. For example, if firm i decides to move early two outcomes are possible according to the decision of the other player; only the Stackelberg outcome where firm i is follower is ruled out by its decision.

Assuming existence and uniqueness of equilibria in each basic game, the following Proposition summarizes the results obtained in Hamilton and Slutsky (1990) for any two-player game.

Proposition 3 Consider a two-player game for which the Nash and the two Stackelberg equilibria exist. Given that both players always prefer to be a Stackelberg leader than a simultaneous player, the set of (pure strategy) SPE of the endogenous timing game is defined in the following way:

i) if the Stackelberg follower payoff is lower than the Nash payoff for each firm, then the unique SPE of the endogenous timing game is the Nash equilibrium where both firms decide to move early;

ii) if the Stackelberg follower payoff is strictly larger than the Nash

payoff for each firm, then the both Stackelberg equilibria are SPE of the endogenous timing game;

iii) if firm i's Stackelberg follower payoff is strictly larger than its Nash payoff and if firm j prefers to play simultaneously than to be Stackelberg follower, then the unique SPE of the endogenous timing game is the Stackelberg equilibrium with firm j being the leader.

Proof. The proof of this Proposition follows from Theorems II, III and IV in Hamilton and Slutsky (1990). ■

The intuition behind these results is the following. Given that both firms prefer to be leader than to play simultaneously, if the Nash payoff is higher than the follower payoff, then any firm has a dominant strategy to move early. But if one firm prefers its follower payoff to the Nash payoff, there is no dominant strategy: when the other player moves early it prefers to move late and vice versa. This explains the three possible outcomes listed in Proposition 3.

We use Proposition 3 in order to determine the endogenous timing equilibrium, where the existence and the uniqueness of the equilibria in each basic game are assured by Assumptions 1 and 2. The reduced form of the endogenous timing game for the mixed duopoly is represented in Table 1.

	Private Firm		
Public Firm	Early	Late	
Early	$W^{MN}(.), \ \Pi_p^{MN}(.)$	$W^{GL}(.), \ \Pi^{GL}_p(.)$	
Late	$W^{PL}(.), \ \Pi^{PL}_{p}(.)$	$W^{MN}(.), \ \Pi_p^{MN}(.)$	

Table 1: The reduced form of the endogenous timing game. MN, PL and GL stay respectively for Nash, Private Leadership and Public Leadership equilibria.

In order to solve the game we need to compare the equilibrium payoffs in each basic game. In what follows the simultaneous and sequential equilibria are derived.

3.1 Simultaneous equilibrium

When firms play simultaneously, the equilibrium output levels solve the system of the best-reply functions (6) and (7). We refer to this equilibrium as a *mixed duopoly Nash equilibrium* and the equilibrium values are labeled by MN. The output levels and the price in equilibrium are

$$q_g^{MN} = (1+\lambda) \frac{(1-2c)}{(3\lambda+1)}; \qquad q_p^{MN} = c + \lambda \frac{(1-2c)}{(3\lambda+1)}$$
$$Q^{MN} = (1-c) - \lambda \frac{(1-2c)}{(3\lambda+1)}; \qquad p^{MN} = c + \lambda \frac{(1-2c)}{(3\lambda+1)}$$

Notice that when $\lambda = 0$, the public firm's equilibrium output is such that the market price is always equal to its marginal cost. It means that the public firm implements a total output level equal to the one derived in the case of a welfare maximizer (but inefficient) monopoly; but now the welfare is higher.¹¹ Moreover, when the public firm is as efficient as the private one, the first best solution is implemented.

As λ increases, the public firm equilibrium output q_g^{MN} decreases and q_p^{MN} increases; then, the industry total cost decreases enhancing *productive efficiency*. This is because the public firm's concern for public transfers serves as a credible commitment to decrease its output. Moreover, since the best-reply functions are contractions, the total output level, Q^{MN} , decreases and the market price p^{MN} increases. It is obvious that the effect on consumer surplus is negative, raising an *allocative inefficiency*.¹² The private firm's profit and welfare represent the payoffs of the players and in the simultaneous case are:

$$\Pi_p^{MN} = \left(\frac{c+\lambda(1+c)}{3\lambda+1}\right)^2 - K_p \tag{8}$$

$$W^{MN} = \frac{1 - 2c(1+\lambda)(1+2\lambda)^2 + c^2(1+\lambda)^2(3+8\lambda) + 2\lambda(3+\lambda(5+\lambda))}{2(3\lambda+1)^2} + (9) - (1+\lambda) K_g - K_p$$

¹¹This is because the same total output is partially produced by the more efficient private competitor.

¹²There exists a clear trade off between technical and allocative efficiency, and the net effect on total surplus is ambiguous and depends on the parameters.

3.2 Sequential equilibria

A Stackelberg equilibrium of this game corresponds to the SPE of a two stage game of perfect information in which the second mover (follower) chooses an action after having observed the action of the first mover (leader). Then, the Stackelberg equilibrium imposes that: (i) the strategy of the second mover is a selection from its reaction function; and (ii) the first mover chooses an action that maximizes its objective given the anticipation of the rival's reaction.

In what follows we first analyze the case of public leadership and then the private leadership equilibrium.

Public leadership (GL).

When the public firm moves before its private competitor, the equilibrium quantities solve the following equation system:

$$q_g^{GL} = \arg \max W(q_g, r_p(q_g))$$
$$q_p^{GL} = r_p(q_g^{GL})$$

The solution is:

$$\begin{array}{lll} q_g^{GL} & = & \max\left\{ \frac{\left(1+2\lambda\right)-4c\left(1+\lambda\right)}{\left(1+4\lambda\right)}, 0 \right\} \\ q_p^{GL} & = & \frac{1}{2}\left(1-q_g^{GL}\right) \end{array}$$

We have to distinguish two cases since there exists a threshold value of the marginal cost of the public firm such that $\forall c \in \left(0, \frac{1+2\lambda}{4(1+\lambda)}\right)$ the public firm produces a positive quantity in equilibrium. When $c \in \left[\frac{1+2\lambda}{4(1+\lambda)}, \frac{1}{2}\right)$, the public firm prefers not to produce and the private firm acts as a monopolist: its quantity, market price, and welfare are the same as in a private monopoly.

Since the threshold value $\frac{1+2\lambda}{4(1+\lambda)}$ is increasing, as λ increases an higher level of inefficiency is compatible with positive production by the public firm. In Table 2 quantities, profits and welfare in the public leadership equilibrium are summarized.

Private leadership (PL).

	q_p^{GL}	q_g^{GL}	Π_p^{GL}
$c < \frac{1+2\lambda}{4(1+\lambda)}$	$\frac{2c(1+\lambda)+\lambda}{(1+4\lambda)}$	$\frac{(1+2\lambda)-4c(1+\lambda)}{(1+4\lambda)}$	$\frac{(2c(1+\lambda)+\lambda)^2}{(1+4\lambda)^2} - K_p$
$c \ge \frac{1+2\lambda}{4(1+\lambda)}$	$\frac{1}{2}$	0	$\frac{1}{4} - K_p$
	W^{GL}		
$c < \frac{1+2\lambda}{4(1+\lambda)}$	$\frac{1}{2} \frac{\left(4\lambda - 2c - 6c\lambda + 4c^2 + \lambda^2 - 4c\lambda^2 + 8c^2\lambda + 4c^2\lambda^2 + 1\right)}{(1 + 4\lambda)} + $		
	$-\left(1+\lambda\right)K_{g}-K_{p}$		
$c \ge \frac{1+2\lambda}{4(1+\lambda)}$	$\frac{3}{8} - (1+\lambda) K_g - K_p$		

Table 2: The public leadership (GL) equilibrium quantities, profits and welfare.

Assume that the private firm moves before its public competitor, that is, it behaves as a leader in the Stackelberg game. The equilibrium quantities solve the following equation system:

$$\begin{array}{lll} q_p^{PL} & = & \arg \max \Pi_p \left(r_g(q_p), q_p \right) \\ q_g^{PL} & = & r_g(q_p^{PL}) \end{array}$$

The solution is:

$$q_p^{PL} = \min\left\{\frac{1}{2}\frac{(c+\lambda+c\lambda)}{\lambda}, 1-c\right\}$$
$$q_g^{PL} = \frac{1+\lambda}{1+2\lambda}\left(1-c-q_p^{PL}\right)$$

As before, we have two different cases depending on the value of c. $\forall c \in \left(0, \frac{\lambda}{3\lambda+1}\right)$ the public firm produces a positive quantity in equilibrium; more precisely, it is optimal for the private leader to choose a quantity such that the public firm's best response is positive. When $c \in \left[\frac{\lambda}{3\lambda+1}, \frac{1}{2}\right)$ the public firm does not produce in equilibrium and the private firm plays as a public (inefficient) monopolist: its quantity, as a limit level, is such that the market price is equal to the marginal cost of the public firm.¹³ Of course total surplus is higher because the private competitor produces more efficiently.

¹³This is the standard case when $\lambda = 0$: the public follower can always produce the quantity needed to achieve this target and, anticipating this strategy, the best action for the private firm is to produce that quantity.

	q_p^{PL}	q_g^{PL}	Π_p^{PL}	
$c < \frac{\lambda}{3\lambda + 1}$	$\frac{1}{2} \frac{(c+\lambda+c\lambda)}{\lambda}$	$\frac{(\lambda - c - 3c\lambda)(1 + \lambda)}{2\lambda(1 + 2\lambda)}$	$\frac{\frac{1}{4}\frac{(c+\lambda+c\lambda)^2}{\lambda(2\lambda+1)} - K_p$	
$c \ge \frac{\lambda}{3\lambda + 1}$	1 - c	0	$c(1-c) - K_p$	
	W^{PL}			
$c < \frac{\lambda}{3\lambda + 1}$	$\frac{\left(4\lambda-4c\lambda+4c^2+8\lambda^2+\lambda^3-10c\lambda^2+17c^2\lambda-6c\lambda^3+22c^2\lambda^2+9c^2\lambda^3\right)}{8(2\lambda+1)\lambda}+$			
	$-\left(1+\lambda ight)K_{g}-K_{p}$			
$c \ge \frac{\lambda}{3\lambda + 1}$	$\frac{1}{2} - \frac{1}{2}c^2 - (1+\lambda)K_g - K_p$			

Table 3: The private leadership (PL) equilibrium values of quantities, profits and welfare.

Moreover, as λ increases, a larger inefficiency is compatible with a positive production by the public firm. In Table 3 quantities, profits and welfare in the private leadership equilibrium are summarized.

3.3 Endogenous timing equilibria

In this section we derive the endogenous timing equilibria of the mixed duopoly game. In order to apply Proposition 3 we need to rank the private and public firms' payoff in the different equilibria. In particular, in Lemma 4 we compare the private firm's profit under public leadership (i.e., the follower payoff) and in the Nash equilibrium, while in Lemma 5 we compare welfare under private leadership (again the follower payoff) with the one in the Nash equilibrium. It is worth noting that these comparisons are sufficient to apply Proposition 3. In fact, any player always prefers to be leader than to play simultaneously, by the nature of Stackelberg equilibria. Moreover, the comparison between the leader and the follower payoff is useless since no firm can unilaterally switch from one sequential equilibrium to the other.

Lemma 4 There exists a subspace $F_1 = (c,\lambda) \subseteq A$, such that the private firm strictly prefers the public leadership equilibrium to the mixed duopoly Nash equilibrium. In the subspace $\hat{F}_1 = A - F_1$ the reverse is true.

This result totally relies on the choice of the public leader to produce more or less than in the simultaneous equilibrium; and this choice depends on the public firm's objective being increasing or decreasing in the rival's output in the Nash equilibrium point.

In fact, private firm's profit is strictly decreasing in the public firm's output in any interior point¹⁴, and so, if $q_g^{PL} < q_g^{MN}$, the private firm prefers to be follower than to play simultaneously.

The public leader chooses to produce a smaller quantity with respect to the Nash equilibrium if $\frac{\partial W(q_g, q_p)}{\partial q_p} > 0$ in the Nash equilibrium. In fact, if its objective is increasing in the quantity produced by the rival, the public leader prefers to reduce its quantity anticipating that the private firm will increase the output, enhancing in this way the welfare.¹⁵

$$\frac{\partial W\left(q_{g}, q_{p}\right)}{\partial q_{p}} = \frac{\partial V}{\partial q_{p}} + \lambda \frac{\partial \Pi_{g}}{\partial q_{p}} = p\left(q_{g}, q_{p}\right) + \lambda p'\left(q_{g}, q_{p}\right)q_{g} = p\left(q_{g}, q_{p}\right) - \lambda q_{g}$$

In the Nash equilibrium:

$$\begin{aligned} \frac{\partial W\left(q_{g}, q_{p}\right)}{\partial q_{p}} \bigg|_{\left(q_{g}^{MN}, q_{p}^{MN}\right)} &= c + \lambda \frac{\left(1 - 2c\right)}{\left(3\lambda + 1\right)} - \lambda \left(1 + \lambda\right) \frac{\left(1 - 2c\right)}{\left(3\lambda + 1\right)} \\ &= \frac{c\left(2\lambda^{2} + 3\lambda + 1\right) - \lambda^{2}}{\left(3\lambda + 1\right)} \end{aligned}$$
Then,
$$\begin{aligned} \frac{\partial W(q_{g}, q_{p})}{\partial q_{p}} \bigg|_{\left(q_{g}^{MN}, q_{p}^{MN}\right)} &> 0 \text{ if } c > \frac{\lambda^{2}}{2\lambda^{2} + 3\lambda + 1}. \end{aligned}$$

This result occurs when the increase in productive efficiency due to the shift of some production to the private firms outweighs the negative allocative efficiency effect due to the reduction in total quantity and the negative distortionary effect due to the reduction in profits.

The threshold $\bar{c}(\lambda)$ is increasing because, as λ increases, the distortionary effect makes the public firm more willing to produce a larger quantity. So, only if c is high enough the overall effect of shifting some production to the efficient private competitor is positive.

Lemma 5 There exists a subspace $F_2 = (c, \lambda) \subseteq A$, such that the public firm strictly prefers the private leadership equilibrium to the mixed duopoly Nash equilibrium. In the subspace $\hat{F}_2 = A - F_2$ the reverse is true.

¹⁴Indeed, $\partial \Pi_p(q_g, q_p) / \partial q_g = p'(q_g, q_p) q_p < 0 \quad \forall q_p > 0.$ ¹⁵Note that welfare increases despite the total quantity reduction.

As in the previous Lemma, this result has to do with the fact that $W(q_g, q_p)$ may be increasing in q_p . But now what matters is the decision of the private leader, that always increases its output with respect to the Nash equilibrium. As a result, total output increases and the allocative efficiency effect is positive. Recalling that moving from Nash to the public leadership equilibrium had a negative allocative efficiency effect, we would expect that the parameter space F_2 is larger F_1 . This intuition is confirmed by the comparison of the thresholds $\underline{c}(\lambda)$ and $\overline{c}(\lambda)$. In fact,

$$\underline{c}\left(\lambda\right) = \frac{3\lambda^2 + 7\lambda^3}{21\lambda + 34\lambda^2 + 17\lambda^3 + 4} < \frac{\lambda^2}{2\lambda^2 + 3\lambda + 1} = \overline{c}\left(\lambda\right) \qquad \forall \lambda \in \left(0, \overline{\lambda}\right)$$

Then, $F_1 \subset F_2$.

In the following Theorem the different SPE of the endogenous timing game are derived.

Theorem 6 Consider a mixed duopoly game in which the order of moves is endogenous. The SPE of the endogenous timing game are defined in the following way:

- a) When $(c, \lambda) \in \widehat{F}_2$, the mixed duopoly Nash equilibrium is the unique SPE of the endogenous timing game;
- **b)** When $(c, \lambda) \in \widehat{F}_1 \cap F_2$, the unique SPE of the endogenous timing game is the Stackelberg equilibrium with the private firm acting as leader;
- c) When $(c, \lambda) \in F_1$, both Stackelberg outcomes are the (pure strategy) SPE of the endogenous timing game.

Figure 3 depicts the three possible outcomes of the endogenous timing game in the space (c, λ) . Without considering λ , the previous literature (Pal, 1998) defines a unique solution where both sequential equilibria are SPE. The novel contribution of our analysis is to enlarge the set of possible outcomes defining conditions under which either private leadership or Nash equilibrium may arise as the unique SPE. The intuition is straightforward. Since the public firm's objective function is a weighted average of total surplus and profits, for low values of λ (given c) our result coincides with Pal's; for high values of λ (given c), the

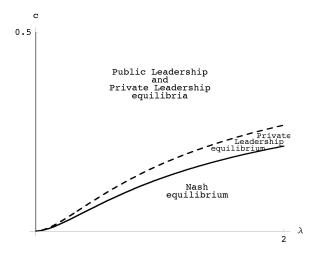


Figure 3: SPE of the endogenous timing game in the space of parameters (c, λ)

public firm mimics the private firm's behavior and we obtain the same results as Amir and Grilo (1999) in a private duopoly. For intermediate values of λ , private leadership is the unique SPE since the public firm is more willing to accept a reduction in its own output when total quantity increases (in the PL equilibrium) than when total output decreases (in the GL equilibrium).

Moreover, when we focus on the sequential outcomes, the introduction of λ increases the level of inefficiency compatible with a strictly positive quantity produced by the public firm in equilibrium. In particular, in the private leadership case, Pal (1998) shows that the public firm never produces and its presence has a mere strategical role that induces the competitor to produce the limit quantity. In our framework, taking into account the shadow cost of public funds, the public firm usually produces a positive quantity in equilibrium.¹⁶

¹⁶This is true as far as the public firm is not too inefficient. This result enhances the realism of our approach where the public firm represents not only a threat of producing, but it has an active role in the industry.

3.4 Equilibrium selection

In the subspace F_1 the endogenous timing game of the mixed duopoly has two pure-strategy Nash equilibria. Then, this is a standard coordination game with two pure-strategy Nash equilibria and one mixedstrategy equilibrium. We now analyze the pure-strategy equilibrium selection problem according to the risk dominance criterion developed by Harsanyi and Selten (1988).¹⁷ Applied to coordination games with two pure-strategy equilibria, this procedure picks the equilibrium that has the largest basin of attraction in the initial beliefs of the players on each other's behavior. In other words, it minimizes the risk of a coordination failure due to the strategic uncertainty that players face in a coordination game (Amir and Stepanova, 2006). This criterion proved to be a powerful selection concept in experimental settings of coordination games (Cooper et al., 1990; Van Huyck et al., 1990) and in evolutionary games characterized by experimentation and myopic learning (Ellison, 1993; Kandori et al., 1993). It is shown that the risk dominant equilibrium is often selected even when it is Pareto dominated by another equilibrium. One equilibrium risk-dominates the other if it is associated with the larger product of deviation losses. In our framework this means that private leadership is selected using the risk-dominance criterion if

$$(W^{PL} - W^{MN}) (\Pi_p^{PL} - \Pi_p^{MN}) > (W^{GL} - W^{MN}) (W^{GL} - \Pi_p^{MN})$$
(10)

Theorem 7 The private leadership equilibrium risk-dominates the public leadership equilibrium $\forall (c, \lambda) \in F_1$.

Then, the risk dominance criterion selects in the whole set F_1 the same equilibrium that the Pareto dominance criterion is able to select only in a subspace of F_1 . It is important to highlight that the riskdominance criterion is applied to the reduced game, and not to the entire two-stage game of endogenous timing, and the two options are a priori entirely different. However, since each subgame has a unique Nash equilibrium and given the use of subgame perfection in this framework,

¹⁷In the present setting it is possible to show that the standard refinements of Nash equilibrium for normal form games – perfection, properness and strategic stability – cannot be invoked to rule out one of the pure strategy SPE.

our application of the risk-dominance criterion on the reduced game seems to us rather natural.¹⁸ Amir and Stepanova (2006) suggest the following interpretation: the private leadership equilibrium is chosen by firms that wish to minimize the risk of coordination failure in their timing decisions.

The preference for the private leadership equilibrium is the main contribution in Beato and Mas-Colell (1984), where it is assumed that the public firm is committed to a decision rule (in their case the marginalcost pricing rule), and the private firm maximizes its own profit given the decision rule of the public competitor. In the present setting, using the game with observable delay of Hamilton and Slutsky (1990) coupled with risk dominance as a selection criterion, we show that the private leadership equilibrium emerges as the *endogenous* equilibrium in the mixed duopoly $\forall (c, \lambda) \in F_2$.

4 Welfare effect of privatization

In this Section we perform a comparative statics exercise in order to analyze the effects of privatization on welfare taking into account the result of the previous Section on the endogenous timing equilibrium.

By privatization we consider the case in which the public firm is sold by the government and the management is instructed by the new owners to maximize profits:¹⁹

$$\Pi_g \left(q_g, q_p \right) = \left[p \left(q_g, q_p \right) - c \right] q_g$$

This change in ownership might have in principle the effect of enhancing the productive efficiency of the former public firm. We consider the two extreme cases in which either no efficiency gain or full efficiency are achieved. In the first case, the privatized firm retains the same technology as before; in the latter, it is able to produce at the same marginal

¹⁸See van Damme and Hurkens (2004) and Amir and Stepanova (2006) for the application of the risk-dominance criterion on the reduced game of endogenous timing models in price game duopolies.

¹⁹As in the mixed duopoly case, we assume that the fixed cost is sunk and already paid by the government. So, it is included in the welfare, weighted $(1 + \lambda)$, but not in the privatized firm's profit. Moreover, For simplicity, we keep the same subscripts as in the mixed oligopoly framework. From now on, g stands for the privatized firm.

cost of its competitor, here normalized to zero. After privatization, the new reaction function of firm g is:

$$r_g(q_p) = \max\left\{\frac{1}{2}\left(1 - c - q_p\right), 0\right\}$$
(11)

with c = 0 in the case of full efficiency gains. Comparing the reaction function before (7) and after privatization, it is easy to see that it becomes steeper. Indeed:

$$\frac{1+\lambda}{1+2\lambda} > \frac{1}{2} \qquad \forall \lambda \in \left(0, \overline{\lambda}\right)$$

and only when $\lambda \to \infty$ the slope of (7) converges to (6).

Absent efficiency gains, also the intercept is reduced after privatization. With full efficiency gains the intercept increases only when $c > \frac{1}{2(1+\lambda)}$.

The change in the reaction function is not the only effect of privatization. In fact, we have to consider the (possible) change in the endogenous timing equilibrium. In order to derive the SPE of the game after privatization, we can rely on the results in Amir and Grilo (1999) that apply the same endogenous timing structure to a private duopoly. The following Proposition summarizes the result.

Proposition 8 Consider a private duopoly quantity game with strategic substitutes. When the values of the parameters are in the admissible set A, the unique SPE of the endogenous timing game is the Cournot-Nash equilibrium where both firms decide to move early.

Proof of Proposition 8. Under Assumptions 1 and 2 no Nash equilibrium lies on the boundary, i.e. no firm produces zero output. In this case we can apply Theorem 2.2 in Amir and Grilo (1999) that proves that both firms prefer always to be simultaneous player than Stackelberg follower. So, according to point i) Proposition 3, the unique SPE of the endogenous timing game is the Cournot-Nash equilibrium.

The intuition for this result is clear. Since the firm's profit is strictly decreasing in the rival's output, a private leader always increases its own quantity in comparison with the Cournot-Nash quantity. By the same reason, a private follower is always strictly worse off with respect to the Cournot-Nash equilibrium. Then, sequential play is only sustainable in a mixed duopoly.

The Cournot-Nash equilibrium is the solution of the system of equations (6) and (11). Quantities and price are:²⁰

$$\begin{array}{rcl} q_g^{CN} &=& \frac{1-2c}{3}; & q_p^{CN} = \frac{1+c}{3} \\ Q^{CN} &=& \frac{2-c}{3}; & p^{CN} = \frac{1+c}{3} \end{array}$$

In our analysis the new owners are always national. The (domestic) total surplus and the privatized firm's profit are:

$$V^{CN} = \frac{8 - 8c + 11c^2}{18} - K_g - K_p; \qquad \Pi_g^{CN} = \left(\frac{1 - 2c}{3}\right)^2$$

In the case of full efficient privatization, recall that c = 0.

In order to compare welfare before and after privatization, the price paid to the government for buying the firm matters. Since we are taking into account the shadow cost of public funds, it is not indifferent whether profits are public or private, and if the government is able to raise enough money from privatization. Given the equilibrium after privatization, the more money the government is able to raise by selling the public firm, the higher the welfare after the privatization. In the first instance, we give full bargaining power to the government; i.e., it is able to extract the whole profit from the privatized firm. In this case, total welfare in the Cournot-Nash equilibrium is:

$$W^{CN} = \frac{1}{18} \left(2\lambda + 11c^2 + 8 - 8c \left(1 + \lambda - c\lambda \right) \right) - (1 + \lambda) K_g - K_p \quad (12)$$

The following theorem states the result of the comparison when no efficiency gain occurs after privatization.

Theorem 9 Consider a mixed duopoly game in which the order of moves is endogenous. In addition, assume that by privatization the firm does not achieve any efficiency gain and all the profits are extracted by the government. Then, privatization always reduces welfare.

²⁰Superscript CN stands for Cournot-Nash equilibrium.

This result is in sharp contrast with those obtained assuming simultaneous playing. For example, de Fraja and Delbono (1989) show that assuming Cournot competition privatization may enhance welfare absent efficiency gains.²¹ The same result holds in the framework of the present paper. Disregarding the endogenous timing game, and comparing W^{MN} from equation (10) and W^{CN} from equation (12) $\forall (c, \lambda) \in A$, privatization may increase welfare. More precisely, it occurs when

$$c > \frac{4\lambda + 6\lambda^2 + 1}{26\lambda + 12\lambda^2 + 8}$$

Now, we move the analysis to the other extreme case: full efficient privatization. The following Theorem formalizes the result.

Theorem 10 Consider a mixed duopoly game in which the order of moves is endogenous. In addition, assume that by privatization the firm achieves full efficiency and all the profits are extracted by the government. Then, there exists a subset of the parameter $J \subset A$, such that the privatization reduces welfare.

In Figure 4 we graph the set J in the parameters' space where a fully efficient privatization reduces welfare. Endogenizing the timing of competition, before and after privatization, enlarges this space with respect to the simultaneous case. In fact, it is easy to show that, assuming simultaneous competition, privatization reduces welfare if

$$c < \frac{3(1+2\lambda)^2 - (1+3\lambda)\sqrt{2(3+8\lambda(1+\lambda))}}{3(1+\lambda)(3+8\lambda)}$$

It is interesting to notice that the level of c such that public ownership is the dominant solution in terms of welfare is decreasing in λ . This occurs because, as λ increases, the profit motivation has a larger weight in the public firm's decision. So, the allocative efficiency effect of the public ownership decreases and the productive efficiency effect of the privatization becomes more and more important. Thus, we can say that the more the public firm behaves as a profit maximizer, the better is to privatize it. This result is obtained assuming that the government

 $^{^{21}\}mathrm{This}$ result is obtained in a different setting with symmetric firms and increasing marginal costs.

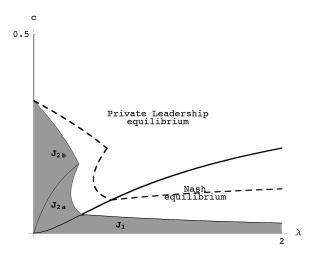


Figure 4: The welfare effect of a full efficient privatization: in gray the space of the parameters in (c, λ) in which privatization reduces welfare when the government extracts all the profits from the privatized firm

is able to extract the whole profit from the new owners of the privatized firm. Suppose now that the government is able to take just half of the profit. How the previous result are affected? In Figure 4 we can see how the space of the parameters such that the privatization reduces welfare is enlarged. The dashed line delimits the space of a welfare-reducing full efficient privatization when the government sells the public firm at a price equal to half of the future profits.

An extreme result occurs when the firm is sold for free. In this latter case, a full efficient privatization always lowers welfare.

5 Conclusions

The aim of the present work is to characterize the equilibrium and analyze the effect of privatization in a mixed duopoly where an (inefficient) welfare-maximizing public firm competes in the quantities with a domestic private one.

We do not assume the timing of competition *a priori*. Rather, we endogenize the determination of simultaneous (Nash-Cournot) versus sequential (Stackelberg) games by applying the Hamilton and Slutsky (1990)'s model to this mixed duopoly framework.

Since we mainly refer to public utility markets open to competition, we assume that firms' production is characterized by increasing return to scale, with fixed cost and constant marginal cost. In this framework, we define the objective function of the public firm assuming that its management is instructed to maximize welfare taking into account the shadow cost of public funds. As the following citation suggests, this approach has been generally used to characterize public monopolies running a deficit.

[M]any public enterprises are natural monopolies, i.e. firms that exhibit increasing returns to scale. Once it has been proved desirable to run such an enterprise at all, its product should be priced at marginal cost provided the resulting deficit can be financed through lump-sum taxes. If there are not lump-sum, discrepancies between consumer and producer taxes will result in inefficiencies in the rest of the economy. (...) This has been taken as an argument for requiring the public enterprise to cover, by its own means, at least part of its deficit. (Marchand et al., 1984)

We believe that extending this approach to the mixed duopoly framework is rather natural and fills, at least partially, some gaps of the previous literature. Indeed, discussing the results of their paper, Beato and Mas-Colell (1984, p. 82) state:

Finally, the limitations of this paper and the need for further work should be clear. We have, for example, ruled out both fixed cost and the general equilibrium effects of distortions in other markets. We don't know if reasonable versions of the main results of this paper [...] are available in these richer settings.

The extensive process of privatization started in the eighties of the last century and still in place nowadays is essentially driven by the belief that private discipline and profit motivation can enhance efficiency. Moreover, privatization is also considered as a powerful instrument to raise money to reduce distortionary taxation. In this work we contrast the general extent of these ideas. We show that, absent efficiency gains, privatization never increases welfare, and that an inefficient public firm may be preferred even when large efficiency gains could be realized by privatization. These results are obtained assuming that both public firm's profits and privatization proceeds are substitute for distortionary taxation. The distortionary model applied to the mixed oligopoly framework is not less important for our results. While after privatization only the simultaneous (Nash-Cournot) equilibrium can be implemented, with a public firm sequential outcomes – that are always welfare superior – may be sustained as SPE of the endogenous timing game. Therefore, privatization changes not only the ownership and the objective function of the public firm, but also the type of competition in the market.

Finally, the assumption of public firm inefficiency deserves a last comment.

From a theoretical point of view, the relationship between ownership and economic efficiency is still an open question. Theoretical support to privatization was provided by the theory of incentives that demonstrated how agency problems in state-owned enterprises can cause larger inefficiencies than in private-owned firms. In fact, profit maximizing owners subject to threats of bankruptcy and takeover have stronger incentives to reduce costs than politicians or bureaucrats. They would motivate and monitor appointed managers more efficiently than when there are wider and sometimes distorted objectives, soft budget constraints and complicated chains of command (World Bank, ed, 1995). In addition, Sappington and Stiglitz (1987) presents the "fundamental privatization theorem" providing conditions under which government production cannot improve upon private production. Nowadays, modern theory is less dogmatic in this respect (see Estrin and Pérotin, 1991). For example, an owner-manager would indeed have strong incentives to cut costs. But to privatize a managerial firm may increase costs, because the profit motive can reduce the incentive to pay for lower managerial slack (de Fraja, 1993; Willner, 2003). Public ownership may in some models mean excessive labour intensity and private ownership the opposite, with ambiguous consequences for overall productivity (see Pint, 1991). The ranking of ownership is sensitive to details in the objective function and reward schedule if low performance means that the manager is fired (Willner and Parker, 2007). Also, privatization often

requires regulation, and hence an additional agency problem that may sometimes cost more than public ownership (Laffont and Tirole, 1991; Shapiro and Willig, 2001).

From an empirical point of view the picture is quite mixed.²² Most of the works reports an increase in profitability after the privatization, but the evidence of productive efficiency improvements is less clear and the variance of the results is substantial (Cuervo and Villalonga, 2000).

6 Appendix

Proof of Lemma 4. Comparing the equilibrium profits Π_p^{GL} in Table 2 with Π_p^{MN} in equation (8), it easy to check that $\forall \lambda \geq 0$:

(i) $\forall c \in \left(0, \frac{1+2\lambda}{4(1+\lambda)}\right)$

$$\Pi_{p}^{GL} - \Pi_{p}^{MN} > 0 \qquad \forall c > \overline{c} \left(\lambda \right)$$

where

$$\overline{c}(\lambda) = \frac{\lambda^2}{2\lambda^2 + 3\lambda + 1}$$
 with $\frac{\partial \overline{c}(\lambda)}{\partial \lambda} > 0$.

(ii)
$$\forall c \in \left[\frac{1+2\lambda}{4(1+\lambda)}, \frac{1}{2}\right), \Pi_p^{GL} - \Pi_p^{MN} > 0$$
 always.

Thus, we define the subspace F_1 and \hat{F}_1 as follows:

$$F_1 = \{(c,\lambda) \subseteq A | c > \overline{c}(\lambda)\} \quad \text{and} \quad \overline{F}_1 = \{(c,\lambda) \subseteq A | c \le \overline{c}(\lambda)\}$$
(13)

Proof of Lemma 5. Comparing the welfare level W^{PL} in Table 3 with W^{MN} in equation (10), it easy to check that $\forall \lambda \in (\overline{\lambda})$:²³

 $^{^{22}}$ See for example the reviews of Megginson and Netter (2001) and Willner (2001) that report the results of hundreds of empirical papers on privatization and on the comparison of private and public ownership.

²³The threshold $\underline{c} < \frac{\lambda}{3\lambda+1} \forall \lambda < 5.37228$. Since λ is a measure of the distortion by taxation, we are comfortable assuming that $\overline{\lambda}$ is lower than 5.37228. If $\lambda \geq 5.37228$ we would have that $W^{PL} < W^{MN}$ always.

(i)
$$\forall c \in \left(0, \frac{\lambda}{3\lambda+1}\right)$$

 $W^{PL} - W^{MN} > 0 \qquad \forall c > c(\lambda)$

where

$$\underline{c}\left(\lambda\right) = \frac{3\lambda^2 + 7\lambda^3}{21\lambda + 34\lambda^2 + 17\lambda^3 + 4} \qquad \text{with } \frac{\partial \underline{c}\left(\lambda\right)}{\partial \lambda} > 0$$

(ii) $\forall c \in \left[\frac{\lambda}{3\lambda+1}, \frac{1}{2}\right),$ $W^{PL} - W^{MN} > 0 \qquad \forall \lambda \in (0, \overline{\lambda})$

Thus, we define the subspace F_2 and \hat{F}_2 as follows:

$$F_2 = \{(c,\lambda) \subseteq A | c > \underline{c}(\lambda)\} \quad \text{and} \quad \widehat{F}_2 = \{(c,\lambda) \subseteq A | c \le \underline{c}(\lambda)\} \quad (14)$$

Proof of Theorem 6.

- a) When $(c, \lambda) \in \widehat{F}_1$ the private firm prefers the mixed duopoly Nash equilibrium to the public leadership equilibrium. When $(c, \lambda) \in \widehat{F}_2$ the public firm is better off in the Nash equilibrium than in the private leadership equilibrium. Therefore, in the intersection space $\widehat{F}_1 \cap \widehat{F}_2$, no firm wants to be follower. Since $\forall \lambda \in (0, \overline{\lambda})$, $\underline{c}(\lambda) < \overline{c}(\lambda)$, it follows that $\widehat{F}_2 \subset \widehat{F}_1$; then $\widehat{F}_1 \cap \widehat{F}_2$ coincides with \widehat{F}_2 . Given that each player always prefers to be the Stackelberg leader than a simultaneous player, point *i*) of Proposition 3 applies and the mixed duopoly Nash equilibrium is the unique SPE of the endogenous timing game.
- b) When $(c, \lambda) \in \widehat{F}_1$ the private firm prefers the mixed duopoly Nash equilibrium to the public leadership equilibrium. When $(c, \lambda) \in F_2$ the public firm is better off in the private leadership equilibrium than in the mixed duopoly Nash equilibrium. So, point *iii*) of Proposition 3 applies and the Stackelberg equilibrium with the private firm acting as leader is the unique SPE of the endogenous timing game.

c) When (c, λ) ∈ F₁ the private firm prefers to play as Stackelberg follower than to play simultaneously. When (c, λ) ∈ F₂ the public firm prefers to play as Stackelberg follower than to play simultaneously. Since∀λ > 0, c(λ) < c(λ), it follows that F₁ ⊂ F₂; then F₁ ∩ F₂ coincides with F₁. So, point *ii*) of Proposition 3 applies and both Stackelberg equilibria belong to the set of the (pure strategy) SPE of the endogenous timing game.

Proof of Theorem 7. In order to prove the result we need to consider three cases depending on the fact that boundary solutions may occur in the two sequential equilibria. By comparing the thresholds defined in Section 3.2, we have the following equilibria:

- (i) when $(c, \lambda) \in F_1$ and $c < \frac{\lambda}{1+3\lambda}$, both Stackelberg equilibria are interior. Then, the values of W^{GL} , Π_p^{GL} , W^{PL} and Π_p^{PL} of interest are those in the first row of Tables 2 and 3.
- (ii) when $(c, \lambda) \in F_1$ and $\frac{\lambda}{1+3\lambda} < c < \frac{1+2\lambda}{4(1+\lambda)}$, the public firm does not produce in the private leadership equilibrium while it produces positive quantity in the public leadership equilibrium. Then, the values of W^{GL} and Π_p^{GL} of interest are are those in the first row of Table 2, while for W^{PL} and Π_p^{PL} we have to consider the values in the second row of Table 3.
- (iii) when $(c, \lambda) \in F_1$ and $c > \frac{1+2\lambda}{4(1+\lambda)}$, the public firm does not produce in both Stackelberg equilibria. Then, the values of W^{GL} , Π_p^{GL} , W^{PL} and Π_p^{PL} of interest are those in the second row of Tables 2 and 3.

Applying the criterion (10), straightforward but tedious computations show the result. \blacksquare

Proof of Theorem 9. In order to prove the result, we need to consider three cases: (i) Nash is the relevant equilibrium of the mixed duopoly; (ii) private leadership is the relevant equilibrium of the mixed duopoly with an interior solution; and (iii) private leadership with the public firm not producing is the relevant equilibrium of the mixed duopoly. (i) By point a) in Theorem 6 Nash is the relevant equilibrium of the mixed duopoly game when $(c, \lambda) \in \widehat{F}_2$. So, we have to compare W^{MN} , defined in equation (10) with W^{CN} (equation 12). Straightforward computations show that

$$W^{MN} > W^{CN} \qquad \forall (c, \lambda) \in \widehat{F}_2$$

(ii) By points b) and c) in Theorem 6 and Theorem 7 the Stackelberg outcome with the private firm as leader is the relevant SPE of the mixed duopoly game when $(c, \lambda) \in F_2$. Moreover, when $c < \frac{\lambda}{3\lambda+1}$ the public firm produces positive quantity in the equilibrium. Then, we have to compare the value of W^{PL} in the first row of Table 3 with W^{CN} (equation 12). Straightforward computations show that

$$W^{PL} > W^{CN} \qquad \forall (c, \lambda) \in F_2, \quad c < \frac{\lambda}{3\lambda + 1}$$

(iii) When $c \geq \frac{\lambda}{3\lambda+1}$, the public firm does not produce in the private leadership equilibrium. Thus, we have to compare the value of W^{PL} in the second row of Table 3 with W^{CN} (equation 12). Straightforward computations show that

$$W^{PL} > W^{CN} \qquad \forall (c, \lambda) \in F_2, \quad c > \frac{\lambda}{3\lambda + 1}$$

Proof of Theorem 10. When the privatized firm achieves full efficiency gains, welfare after privatization is:

$$W^{CN}|_{c=0} = \frac{4+\lambda}{9} - (1+\lambda)K_g - K_p$$
(15)

In order to prove the result we have to distinguish between three cases as in Theorem 9.

(i) By point a) in Theorem 6 Nash is the relevant equilibrium of the mixed duopoly game when $(c, \lambda) \in \widehat{F}_2$. So, we have to compare W^{MN} , defined in equation (10) with W^{CN} (equation 15).

Straightforward computations show that

$$\begin{split} W^{MN} &\geq W^{CN} \big|_{c=0} \\ \forall \left(c, \lambda \right) &\in \widehat{F}_2, \quad c < \frac{3(1+2\lambda)^2 - (1+3\lambda)\sqrt{2(3+8\lambda(1+\lambda))}}{3(1+\lambda)(3+8\lambda)} \end{split}$$

Thus, we can define the subset

$$J_1 = \left\{ \left(c, \lambda \right) \in \widehat{F}_2 \left| c < \frac{3(1+2\lambda)^2 - (1+3\lambda)\sqrt{2(3+8\lambda(1+\lambda))}}{3(1+\lambda)(3+8\lambda)} \right\} \right\}$$

Referring to the definition of the subset \widehat{F}_2 in (14), it is easy to check that J_1 is a nonempty set.

(ii) By points b) and c) in Theorem 6 and Theorem 7 the private leadership equilibrium is the relevant SPE of the mixed duopoly game when $(c, \lambda) \in F_2$. Moreover, when $c < \frac{\lambda}{3\lambda+1}$ the public firm produces positive quantity in the equilibrium. Then, we have to compare the value of W^{PL} in the first row of Table 3 with W^{CN} (equation 15). First of all, define

$$F_{2a} = \left\{ (c, \lambda) \in F_2 | c < \frac{\lambda}{3\lambda + 1} \right\}$$

Straightforward computations show that:

$$W^{PL} \geq W^{CN}|_{c=0}$$

$$\forall (c,\lambda) \in F_{2a}, \quad 9c^2 (1+\lambda)^2 (4+9\lambda) + -18c\lambda (1+\lambda) (2+3\lambda) + 4\lambda - 7\lambda^3 > 0$$

Thus we can define the subset

$$J_{2a} = \{ (c,\lambda) \in F_{2a} | 9c^2 (1+\lambda)^2 (4+9\lambda) + -18c\lambda (1+\lambda) (2+3\lambda) + 4\lambda - 7\lambda^3 > 0 \}$$

that is nonempty.

(iii) Defining

$$F_{2b} = \left\{ (c, \lambda) \in F_2 | c \ge \frac{\lambda}{3\lambda + 1} \right\}$$

the public firm does not produce in the private leadership equilibrium. Then, we have to compare the value of W^{PL} in the second row of Table 3 with W^{CN} (equation 15). Straightforward computations show that the subset $J^{2b} \subset F_{2b}$ such that privatization reduces welfare is not empty.

$$J_{2b} = \left\{ (c, \lambda) \in F_{2b} | c < \frac{1}{3}\sqrt{1 - 2\lambda} \Leftrightarrow W^{\Pr L} - W^{FE} \ge 0 \right\}$$

Then, the subset of parameters' values such that a full efficient privatization with full bargaining power to the government reduces welfare is the following:

$$J = J_1 \cup J_{2a} \cup J_{2b}$$

References

- Amir, Rabah and Anna Stepanova, "Second-mover advantage and price leadership in Bertrand duopoly," *Games and Economic Behavior*, April 2006, 55 (1), 1–20.
- and Isabel Grilo, "Stackelberg versus Cournot Equilibrium," Games and Economic Behavior, January 1999, 26 (1), 1–21.
- Beato, Paulina and Andreu Mas-Colell, "The Marginal Cost Pricing Rule as a Regulation Mechanism in Mixed Markets," in Maurice Marchand, Pierre Pestieu, and Henry Tulkens, eds., *The Performance* of *Public Enterprises*, North-Holland, Amsterdam, 1984.
- **Bös, Dieter**, *Public Enterprise Economics: Theory and Applications*, Vol. 23 of *Advanced Textbooks in Economics*, Amsterdam & New York: North Holland, 1986.
- Cooper, Russell W., Douglas V. DeJong, Robert Forsthe, and Thomas W. Ross, "Selection criteria in coordination games: Some experimental results," *American Economic Review*, March 1990, 80 (1), 218–233.

- **Cornes, Richard C. and Mehrdad Sepahvand**, "Cournot Vs Stackelberg Equilibria with a Public Enterprise and International Competition," Working Paper Series, SSRN 2003.
- Cremer, Helmuth, Maurice Marchand, and Jacques-Francois Thisse, "The Public Firm as an Instrument for Regulating an Oligopolistic Market," Oxford Economic Papers, April 1989, 41 (2), 283–301.
- Cuervo, Alvaro and Belen Villalonga, "Explaining the Variance in the Performance Effects of Privatization," Academy of Management Review, July 2000, 25 (3), 581–590.
- de Fraja, Giovanni, "Productive efficiency in public and private firms," Journal of Public Economics, January 1993, 50 (1), 15–30.
- and Flavio Delbono, "Alternative Strategies of a Public Enterprise in Oligopoly," Oxford Economic Papers, April 1989, 41 (2), 302–311.
- and _ , "Game Theoretic Models of Mixed Oligopoly," Journal of Economic Surveys, 1990, 4 (1), 1–17.
- Ellison, Glenn, "Learning, Local Interaction, and Coordination," *Econometrica*, September 1993, 61 (5), 1047–1071.
- Estrin, Saul and Virginie Pérotin, "Does ownership always matter?," *International Journal of Industrial Organization*, March 1991, 9 (1), 55–72.
- Fjell, Kenneth and Debashis Pal, "A mixed oligopoly in the presence of foreign private firms," *Canadian Journal of Economics*, August 1996, 29 (3), 737–743.
- Hamilton, Jonathan H. and Steven M. Slutsky, "Endogenous timing in duopoly games: Stackelberg or cournot equilibria," *Games* and Economic Behavior, March 1990, 2 (1), 29–46.
- Harsanyi, John C. and Reinhard Selten, A General Theory of Equilibrium Selection in Games, Cambridge, MA: The MIT Press, June 1988.

- Hindriks, Jean and Denis Claude, "Strategic Privatization and Regulation Policy in Mixed Markets," *The Icfai Journal of Managerial Economics*, February 2006, 2 (4), 7–26.
- Kandori, Michihiro, George J. Mailath, and Rafael Rob, "Learning, Mutation, and Long Run Equilibria in Games," *Econometrica*, January 1993, 61 (1), 29–56.
- Laffont, Jean-Jacques and Jean Tirole, "Using Cost Observation to Regulate Firms," *Journal of Political Economy*, June 1986, 94 (3), 614–641.
- and _ , "Privatization and Incentives," Journal of Law, Economics, & Organization, January 1991, 7, 84–105.
- and _ , A Theory of Incentives in Procurement Regulation, Cambridge, MA: MIT Press, 1993.
- Marchand, Maurice, Pierre Pestieu, and Henry Tulkens, "The Performance of Public Enterprises: Normative, Positive and Empirical Issues," in Maurice Marchand, Pierre Pestieu, and Henry Tulkens, eds., The Performance of Public Enterprises, Vol. 33 of Studies in Mathematical and Managerial Economics, Amsterdam, NL: Elsevier Science B.V., January 1984, pp. 3–42.
- Martin, Steven, "Globalization and the Natural Limits of Competition," in Manfred Neumann and Jürgen Weigand, eds., *The International Handbook of Competition*, Cheltenham, UK: Edward Elgar, 2004.
- Matsumura, Toshihiro, "Partial privatization in mixed duopoly," Journal of Public Economics, December 1998, 70 (3), 473–483.
- _, "Stackelberg Mixed Duopoly with a Foreign Competitor," Bulletin of Economic Research, 2003, 55 (3), 275–287.
- Meade, J. E., "Price and Output Policy of State Enterprise," The Economic Journal, December 1944, 54 (215/216), 321–339.
- Megginson, William L. and Jeffry M. Netter, "From State to Market: A Survey of Empirical Studies on Privatization," *Journal of Economic Literature*, June 2001, 39 (2), 321–389.

- Pal, Debashis, "Endogenous timing in a mixed oligopoly," *Economics Letters*, November 1998, 61 (2), 181–185.
- and Mark D. White, "Mixed Oligopoly, Privatization, and Strategic Trade Policy," *Southern Economic Journal*, October 1998, 65 (2), 264–281.
- Pint, Ellen M., "Nationalization vs. regulation of monopolies : The effects of ownership on efficiency," *Journal of Public Economics*, March 1991, 44 (2), 131–164.
- **Rees, Ray**, *Public Enterprise Economics*, 2nd ed., London: Weidenfeld and Nicolson, 1984.
- Sappington, David E. M. and Joseph E. Stiglitz, "Privatization, Information and Incentives," *Journal of Policy Analysis and Man*agement, Summer 1987, 6 (4), 567–582.
- Sepahvand, Mehrdad, "Public Enterprise Strategies in a Market Open to Domestic and International Competition.," Annales d'Économie et de Statistique, 2004, 75–76, 135–153.
- Shapiro, Carl and Robert D. Willig, "Economic Rationales for the Scope of Privatization," in David Parker, ed., Privatisation and Corporate Performance, Vol. 123 of The International Library of Critical Writings in Economics, Cheltenham, UK: Edward Elgar, February 2001, pp. 39–71.
- Stehmann, Oliver and Rob Borthwick, "Infrastructure competition and the European Union's telecommunications policy," *Telecommunications Policy*, November 1994, 18 (8), 601–615.
- **Taschdjian, Martin**, "Alternative Models of Telecommunications Policy: Services Competition versus Infrastructure Competition," in "Twenty-Fifth Annual Telecommunications Policy Research Conference" Alexandria 1997.
- van Damme, Eric and Sjaak Hurkens, "Endogenous price leadership," Games and Economic Behavior, May 2004, 47 (2), 404–420.

- Van Huyck, John B., Raymond C. Battalio, and Richard O. Beil, "Tacit coordination games, strategic uncertainty, and coordination failure," *American Economic Review*, March 1990, 80 (1), 234–248.
- Willner, Johan, "Ownership, efficiency, and political interference," European Journal of Political Economy, November 2001, 17 (4), 723– 748.
- _ , "Privatization A Sceptical Analysis," in David Parker and David S. Saal, eds., *International Handbook of Privatization*, Cheltenham, UK: Edward Elgar, May 2003, chapter 4, pp. 60–86.
- and David Parker, "The Performance of Public and Private Enterprise under Conditions of Active and Passive Ownership and Competition and Monopoly," *Journal of Economics*, April 2007, 90 (3), 221–253.
- World Bank, ed., Bureaucrats in Business: The Economics and Politics of Government Ownership, World Bank Policy Research Report, New York, NJ: Oxford University Press, June 1995.

WORKING PAPERS DEL DIPARTIMENTO

1988, 3.1	Guido CELLA Linkages e moltiplicatori input-output.
1989, 3.2	Marco MUSELLA La moneta nei modelli di inflazione da conflitto.
1989, 3.3	Floro E. CAROLEO Le cause economiche nei differenziali regionali del tasso di disoccupazione.
1989, 3.4	Luigi ACCARINO Attualità delle illusioni finanziarie nella moderna società.
1989, 3.5	Sergio CESARATTO La misurazione delle risorse e dei risultati delle attività innovative: una valu- tazione dei risultati dell'indagine CNR- ISTAT sull'innovazione tecnologica.
1990, 3.6	Luigi ESPOSITO - Pasquale PERSICO Sviluppo tecnologico ed occupazionale: il caso Italia negli anni '80.
1990, 3.7	Guido CELLA Matrici di contabilità sociale ed analisi ambientale.
1990, 3.8	Guido CELLA Linkages e input-output: una nota su alcune recenti critiche.
1990, 3.9	Concetto Paolo VINCI I modelli econometrici sul mercato del lavoro in Italia.
1990, 3.10	Concetto Paolo VINCI Il dibattito sul tasso di partecipazione in Italia: una rivisitazione a 20 anni di distanza.
1990, 3.11	Giuseppina AUTIERO Limiti della coerenza interna ai modelli con la R.E.H
1990, 3.12	Gaetano Fausto ESPOSITO Evoluzione nei distretti industriali e domanda di istituzione.
1990, 3.13	Guido CELLA Measuring spatial linkages: input-output and shadow prices.
1990, 3.14	Emanuele SALSANO Seminari di economia.

1990, 3.15	Emanuele SALSANO Investimenti, valore aggiunto e occupazione in Italia in contesto biregionale: una prima analisi dei dati 1970/1982.
1990, 3.16	Alessandro PETRETTO- Giuseppe PISAURO Uniformità vs selettività nella teoria della ottima tassazione e dei sistemi tributari ottimali.
1990, 3.17	Adalgiso AMENDOLA Inflazione, disoccupazione e aspettative. Aspetti teorici dell'introduzione di aspettative endogene nel dibattito sulla curva di Phillips.
1990, 3.18	Pasquale PERSICO Il Mezzogiorno e le politiche di sviluppo industriale.
1990, 3.19	Pasquale PERSICO Priorità delle politiche strutturali e strategie di intervento.
1990, 3.20	Adriana BARONE - Concetto Paolo VINCI La produttività nella curva di Phillips.
1990, 3.21	Emiddio GALLO Varianze ed invarianze socio-spaziali nella transizione demografica dell'Ita- lia post-industriale.
1991, 3.22	Alfonso GAMBARDELLA I gruppi etnici in Nicaragua. Autonomia politica ed economica.
1991, 3.23	Maria SCATTAGLIA La stima empirica dell'offerta di lavoro in Italia: una rassegna.
1991, 3.24	Giuseppe CELI La teoria delle aree valutarie: una rassegna.
1991, 3.25	Paola ADINOLFI Relazioni industriali e gestione delle risorse umane nelle imprese italiane.
1991, 3.26	Antonio e Bruno PELOSI Sviluppo locale ed occupazione giovanile: nuovi bisogni formativi.
1991, 3.27	Giuseppe MARIGLIANO La formazione del prezzo nel settore dell'intermediazione commerciale.
1991, 3.28	Maria PROTO Risorse naturali, merci e ambiente: il caso dello zolfo.
1991, 3.29	Salvatore GIORDANO Ricerca sullo stato dei servizi nelle industrie del salernitano.

1992, 3.30	Antonio LOPES Crisi debitoria e politiche macroeconomiche nei paesi in via di sviluppo negli anni 80.
1992, 3.31	Antonio VASSILLO Circuiti economici semplici, complessi, ed integrati.
1992, 3.32	Gaetano Fausto ESPOSITO Imprese ed istituzioni nel Mezzogiorno: spunti analitici e modalità di relazio- ne.
1992, 3.33	Paolo COCCORESE Un modello per l'analisi del sistema pensionistico.
1994, 3.34	Aurelio IORI Il comparto dei succhi di agrumi: un caso di analisi interorganizzativa.
1994, 3.35	Nicola POSTIGLIONE Analisi multicriterio e scelte pubbliche.
1994, 3.36	Adriana BARONE Cooperazione nel dilemma del prigioniero ripetuto e disoccupazione invo- lontaria.
1994, 3.37	Adriana BARONE Le istituzioni come regolarità di comportamento.
1994, 3.38	Maria Giuseppina LUCIA Lo sfruttamento degli idrocarburi offshore tra sviluppo economico e tutela dell'ambiente.
1994, 3.39	Giuseppina AUTIERO Un'analisi di alcuni dei limiti strutturali alle politiche di stabilizzazione nei LCDs.
1994, 3.40	Bruna BRUNO Modelli di contrattazione salariale e ruolo del sindacato.
1994, 3.41	Giuseppe CELI Cambi reali e commercio estero: una riflessione sulle recenti interpretazioni teoriche.
1995, 3.42	Alessandra AMENDOLA, M. Simona ANDREANO The TAR models: an application on italian financial time series.
1995, 3.43	Leopoldo VARRIALE Ambiente e turismo: Parco dell'Iguazù - Argentina.

1995, 3.44	A. PELOSI, R. LOMBARDI Fondi pensione: equilibrio economico-finanziario delle imprese.
1995, 3.45	Emanuele SALSANO, Domenico IANNONE Economia e struttura produttiva nel salernitano dal secondo dopoguerra ad oggi.
1995, 3.46	Michele LA ROCCA Empirical likelihood and linear combinations of functions of order statistics.
1995, 3.47	Michele LA ROCCA L'uso del bootstrap nella verosimiglianza empirica.
1996, 3.48	Domenico RANESI Le politiche CEE per lo sviluppo dei sistemi locali: esame delle diverse tipo- logie di intervento e tentativo di specificazione tassonomica.
1996, 3.49	Michele LA ROCCA L'uso della verosimiglianza empirica per il confronto di due parametri di po- sizione.
1996, 3.50	Massimo SPAGNOLO La domanda dei prodotti della pesca in Italia.
1996, 3.51	Cesare IMBRIANI, Filippo REGANATI Macroeconomic stability and economic integration. The case of Italy.
1996, 3.52	Annarita GERMANI Gli effetti della mobilizzazione della riserva obbligatoria. Analisi sull'efficienza del suo utilizzo.
1996, 3.53	Massimo SPAGNOLO A model of fish price formation in the north sea and the Mediterranean.
1996, 3.54	Fernanda MAZZOTTA RTFL: problemi e soluzioni per i dati Panel.
1996, 3.55	Angela SPAGNUOLO Concentrazione industriale e dimensione del mercato: il ruolo della spesa per pubblicità e R&D.
1996, 3.56	Giuseppina AUTIERO The economic case for social norms.
1996, 3.57	Francesco GIORDANO Sulla convergenza degli stimatori Kernel.
1996, 3.58	Tullio JAPPELLI, Marco PAGANO The determinants of saving: lessons from Italy.

1997, 3.59	Tullio JAPPELLI The age-wealth profile and the life-cycle hypothesis: a cohort analysis with a time series of cross sections of Italian households.
1997, 3.60	Marco Antonio MONACO La gestione dei servizi di pubblico interesse.
1997, 3.61	Marcella ANZOLIN L'albero della qualità dei servizi pubblici locali in Italia: metodologie e risulta- ti conseguiti.
1997, 3.62	Cesare IMBRIANI, Antonio LOPES Intermediazione finanziaria e sistema produttivo in un'area dualistica. Uno studio di caso.
1997, 3.63	Tullio JAPPELLI Risparmio e liberalizzazione finanziaria nell'Unione europea.
1997, 3.64	Alessandra AMENDOLA Analisi dei dati di sopravvivenza.
1997, 3.65	Francesco GIORDANO, Cira PERNA Gli stimatori Kernel per la stima non parametrica della funzione di regres- sione.
1997, 3.66	 Biagio DI SALVIA Le relazioni marittimo-commerciali nell'imperiale regio litorale austriaco nella prima metà dell'800. I. Una riclassificazione delle Tafeln zur Statistik der Öesterreichischen Monarchie.
1997, 3.67	Alessandra AMENDOLA Modelli non lineari di seconda e terza generazione: aspetti teorici ed evi- denze empiriche.
1998, 3.68	Vania SENA L'analisi econometrica dell'efficienza tecnica. Un'applicazione agli ospedali italiani di zona.
1998, 3.69	Domenico CERBONE Investimenti irreversibili.
1998, 3.70	Antonio GAROFALO La riduzione dell'orario di lavoro è una soluzione al problema disoccupazio- ne: un tentativo di analisi empirica.
1998, 3.71	Jacqueline MORGAN, Roberto RAUCCI New convergence results for Nash equilibria.

1998, 3.72	Rosa FERRENTINO Niels Henrik Abel e le equazioni algebriche.
1998, 3.73	Marco MICOCCI, Rosa FERRENTINO Un approccio markoviano al problema della valutazione delle opzioni.
1998, 3.74	Rosa FERRENTINO, Ciro CALABRESE Rango di una matrice di dimensione K.
1999, 3.75	Patrizia RIGANTI L'uso della valutazione contingente per la gestione del patrimonio culturale: limiti e potenzialità.
1999, 3.76	Annamaria NESE Il problema dell'inefficienza nel settore dei musei: tecniche di valutazione.
1999, 3.77	Gianluigi COPPOLA Disoccupazione e mercato del lavoro: un'analisi su dati provinciali.
1999, 3.78	Alessandra AMENDOLA Un modello soglia con eteroschedasticità condizionata per tassi di cambio.
1999, 3.79	Rosa FERRENTINO Su un'applicazione della trasformata di Laplace al calcolo della funzione asintotica di non rovina.
1999, 3.80	Rosa FERRENTINO Un'applicazione della trasformata di Laplace nel caso di una distribuzione di Erlang.
1999, 3.81	Angela SPAGNUOLO Efficienza e struttura degli incentivi nell'azienda pubblica: il caso dell'industria sanitaria.
1999, 3.82	Antonio GAROFALO, Cesare IMBRIANI, Concetto Paolo VINCI Youth unemployment: an insider-outsider dynamic approach.
1999, 3.83	Rosa FERRENTINO Un modello per la determinazione del tasso di riequilibrio in un progetto di fusione tra banche.
1999, 3.84	DE STEFANIS, PORZIO Assessing models in frontier analysis through dynamic graphics.
1999, 3.85	Annunziato GESUALDI Inflazione e analisi delle politiche fiscali nell'U.E
1999, 3.86	R. RAUCCI, L. TADDEO Dalle equazioni differenziali alle funzioni e^x , log _x , a^x , log _a x, x^{α} .

1999, 3.87	Rosa FERRENTINO Sulla determinazione di numeri aleatori generati da equazioni algebriche.
1999, 3.88	C. PALMISANI, R. RAUCCI Sulle funzioni circolari: una presentazione non classica.
2000, 3.89	Giuseppe STORTI, Pierluigi FURCOLO, Paolo VILLANI A dynamic generalized linear model for precipitation forecasting.
2000, 3.90	Rosa FERRENTINO Un procedimento risolutivo per l'equazione di Dickson.
2000, 3.91	Rosa FERRENTINO Un'applicazione della mistura di esponenziali alla teoria del rischio.
2000, 3.92	Francesco GIORDANO, Michele LA ROCCA, Cira PERNA Bootstrap variance estimates for neural networks regression models.
2000, 3.93	Alessandra AMENDOLA, Giuseppe STORTI A non-linear time series approach to modelling asymmetry in stock market indexes.
2000, 3.94	Rosa FERRENTINO Sopra un'osservazione di De Vylder.
2000, 3.95	Massimo SALZANO Reti neurali ed efficacia dell'intervento pubblico: previsioni dell'inquinamento da traffico nell'area di Villa S. Giovanni.
2000, 3.96	Angela SPAGNUOLO Concorrenza e deregolamentazione nel mercato del trasporto aereo in Italia.
2000, 3.97	Roberto RAUCCI, Luigi TADDEO <i>Teoremi ingannevoli.</i>
2000, 3.98	Francesco GIORDANO Una procedura per l'inizializzazione dei pesi delle reti neurali per l'analisi del trend.
2001, 3.99	Angela D'ELIA Some methodological issues on multivariate modelling of rank data.
2001, 3.100	Roberto RAUCCI, Luigi TADDEO Nuove classi di funzioni scalari quasiconcave generalizzate: caratterizzazio- ni ed applicazioni a problemi di ottimizzazione.
2001, 3.101	Adriana BARONE, Annamaria NESE Some insights into night work in Italy.
2001, 3.102	Alessandra AMENDOLA, Marcella NIGLIO

Predictive distributions of nonlinear time series models.

2001, 3.103	Roberto RAUCCI Sul concetto di certo equivalente nella teoria HSSB.
2001, 3.104	Roberto RAUCCI, Luigi TADDEO On stackelberg games: a result of unicity.
2001, 3.105	Roberto RAUCCI Una definizione generale e flessibile di insieme limitato superiormente in \mathfrak{R}^n
2001, 3.106	Roberto RAUCCI Stretta quasiconcavità nelle forme funzionali flessibili.
2001, 3.107	Roberto RAUCCI Sugli insiemi limitati in ೫ ^m rispetto ai coni.
2001, 3.108	Roberto RAUCCI Monotonie, isotonie e indecomponibilità deboli per funzioni a valori vettoriali con applicazioni.
2001, 3.109	Roberto RAUCCI Generalizzazioni del concetto di debole Kuhn-Tucker punto-sella.
2001, 3.110	Antonia Rosa GURRIERI, Marilene LORIZIO Le determinanti dell'efficienza nel settore sanitario. Uno studio applicato.
2001, 3.111	Gianluigi COPPOLA Studio di una provincia meridionale attraverso un'analisi dei sistemi locali del lavoro. Il caso di Salerno.
2001, 3.112	Francesco GIORDANO Reti neurali per l'analisi del trend: un approccio per identificare la topologia della rete.
2001, 3.113	Marcella NIGLIO Nonlinear time series models with switching structure: a comparison of their forecast performances.
2001, 3.114	Damiano FIORILLO Capitale sociale e crescita economica. Review dei concetti e dell'evidenza empirica.
2001, 3.115	Roberto RAUCCI, Luigi TADDEO Generalizzazione del concetto di continuità e di derivabilità.
2001, 3.116	Marcella NIGLIO Ricostruzione dei dati mancanti in serie storiche climatiche.

2001, 3.117	Vincenzo VECCHIONE Mutamenti del sistema creditizio in un'area periferica.
2002, 3.118	Francesco GIORDANO, Michele LA ROCCA, Cira PERNA Bootstrap variable selection in neural network regression models.
2002, 3.119	Roberto RAUCCI, Luigi TADDEO Insiemi debolmente convessi e concavità in senso generale.
2002, 3.120	Vincenzo VECCHIONE Know how locali e percorsi di sviluppo in aree e settori marginali.
2002, 3.121	Michele LA ROCCA, Cira PERNA Neural networks with dependent data.
2002, 3.122	Pietro SENESI Economic dynamics: theory and policy. A stability analysis approach.
2002, 3.123	Gianluigi COPPOLA Stima di un indicatore di pressione ambientale: un'applicazione ai comuni della Campania.
2002, 3.124	Roberto RAUCCI Sull'esistenza di autovalori e autovettori positivi anche nel caso non lineare.
2002, 3.125	Maria Carmela MICCOLI Identikit di giovani lucani.
2002, 3.126	Sergio DESTEFANIS, Giuseppe STORTI Convexity, productivity change and the economic performance of countries.
2002, 3.127	Giovanni C. PORZIO, Maria Prosperina VITALE Esplorare la non linearità nei modelli Path.
2002, 3.128	Rosa FERRENTINO Sulla funzione di Seal.
2003, 3.129	Michele LA ROCCA, Cira PERNA Identificazione del livello intermedio nelle reti neurali di tipo feedforward.
2003, 3.130	Alessandra AMENDOLA, Marcella NIGLIO, Cosimo VITALE The exact multi-step ahead predictor of SETARMA models.
2003, 3.131	Mariangela BONASIA La dimensione ottimale di un sistema pensionistico: means tested vs pro- gramma universale.
2003, 3.132	Annamaria NESE Abitazione e famiglie a basso reddito.

2003, 3.133	Maria Lucia PARRELLA Le proprietà asintotiche del Local Polynomial Bootstrap.
2003, 3.134	Silvio GIOVE, Maurizio NORDIO, Stefano SILVONI Stima della prevalenza dell'insufficienza renale cronica con reti bayesiane: analisi costo efficacia delle strategie di prevenzione secondaria.
2003, 3.135	Massimo SALZANO Globalization, complexity and the holism of the italian school of public fi- nance.
2003, 3.136	Giuseppina AUTIERO Labour market institutional sistems and unemplyment performance in some Oecd countries.
2003, 3.137	Marisa FAGGINI Recurrence analysis for detecting non-stationarity and chaos in economic times series.
2003, 3.138	Marisa FAGGINI, Massimo SALZANO The reverse engineering of economic systems. Tools and methodology.
2003, 3.139	Rosa FERRENTINO In corso di pubblicazione.
2003, 3.140	Rosa FERRENTINO, Roberto RAUCCI Sui problemi di ottimizzazione in giochi di Stackelberg ed applicazioni in modelli economici.
2003, 3.141	Carmine SICA In corso di pubblicazione.
2004, 3.142	Sergio DESTEFANIS, Antonella TADDEO, Maurizio TORNATORE The stock of human capital in the Italian regions.
2004, 3.143	Elena Laureana DEL MERCATO Edgeworth equilibria with private provision of public good.
2004, 3.144	Elena Laureana DEL MERCATO Externalities on consumption sets in general equilibrium.
2004, 3.145	Rosa FERRENTINO, Roberto RAUCCI Su alcuni criteri delle serie a termini non negativi.
2004, 3.146	Rosa FERRENTINO, Roberto RAUCCI Legame tra le soluzioni di Minty e di Stempacenhia nelle disequazioni varia- zionali.

2004, 3.147	Gianluigi COPPOLA In corso di pubblicazione.
2004, 3.148	Massimo Spagnolo The Importance of Economic Incentives in Fisheries Management
2004, 3.149	F. Salsano La politica monetaria in presenza di non perfetta osservabilità degli obiettivi del banchiere centrale.
2004, 3.150	A. Vita La dinamica del cambiamento nella rappresentazione del territorio. Una mappa per i luoghi della Valle dell'Irno.
2004, 3.151	Celi Empirical Explanation of vertical and horizontal intra-industry trade in the UK: a comment.
2004, 3.152	Amendola – P. Vitale Self-Assessment and Career Choices: An On-line resource for the Univer- sity of Salerno.
2004, 3.153	A. Amendola – R. Troisi Introduzione all'economia politica dell'organizzazione: nozioni ed applicazio- ni.
2004, 3.154	A. Amendola – R. Troisi Strumenti d'incentivo e modelli di gestione del personale volontario nelle organizzazioni non profit.
2004, 3.155	Lavinia Parisi La gestione del personale nelle imprese manifatturiere della provincia di Salerno.
2004, 3.156	Angela Spagnuolo – Silvia Keller La rete di accesso all'ultimo miglio: una valutazione sulle tecnologie alterna- tive.
2005, 3.157	Davide Cantarelli Elasticities of Complementarity and Substitution in Some Functional Forms. A Comparative Review.
2005, 3.158	Pietro Coretto – Giuseppe Storti Subjective Sxpectations in Economics: a Statistical overview of the main findings.
2005, 3.159	Pietro Coretto – Giuseppe Storti Moments based inference in small samples.

2005, 3.160	Massimo Salzano Una simulazione neo-keynesiana ad agenti eterogeni.
2005, 3.161	Rosa Ferrentino Su alcuni paradossi della teoria degli insiemi.
2005, 3.162	Damiano Fiorillo Capitale sociale: uno o molti? Pochi.
2005, 3.163	Damiano Fiorillo Il capitale sociale conta per outcomes (macro) economici?.
2005, 3.164	Damiano Fiorillo – Guadalupi Luigi Attività economiche nel distretto industriale di Nocera inferiore – Gragnano. Un'analisi su Dati Tagliacarne.
2005, 3.165	Rosa Ferrentino Pointwise well-posedness in vector optimization and variational inequalities.
2005, 3.166	Roberto lorio La ricerca universitaria verso il mercato per il trasferimento tecnologico e ri- schi per l'"Open Science": posizioni teoriche e filoni di indagine empirica.
2005, 3.167	Marisa Faggini The chaotic system and new perspectives for economics methodology. A note.
2005, 3.168	Francesco Giordano Weak consistent moving block bootstrap estimator of sampling distribution of CLS estimators in a class of bilinear models
2005, 3.169	Edgardo Sica Tourism as determinant of economic growth: the case of south-east asian countries.
2005, 3.170	Rosa Ferrentino On Minty variational inequalities and increasing along rays functions.
2005, 3.171	Rosa Ferrentino On the Minty and Stampacchia scalar variational inequalities
2005, 3.172	Destefanis - Storti A procedure for detecting outliers in frontier estimation
2005, 3.173	Destefanis - Storti Evaluating business incentives trough dea. An analysis on capitalia firm data

2005, 3.174	Nese – O'Higgins In and out of the capitalia sample: evaluating attrition bias.
2005, 3.175	Maria Patrizia Vittoria Il Processo di terziarizzazione in Campania. Analisi degli indicatori principali nel periodo 1981-2001
2005, 3.176	Sergio Destefanis – Giuseppe Mastromatteo Inequality and labour-market performance. A survey beyond an elusive trade-off.
2007, 3.177	Giuseppe Storti Modelling asymmetric volatility dynamics by multivariate BL-GARCH models
2007, 3.178	Lucio Valerio Spagnolo – Mario Cerrato <i>No euro please, We're British!</i>
2007, 3.179	Maria Carmela Miccoli Invecchiamento e seconda transizione demografica
2007, 3.180	Maria Carmela Miccoli – Antonio Cortese Le scuole italiane all'estero: una realtà poco nota
2007, 3.181	Rosa Ferrentino Variational inequalities and optimization problems
2007, 3.182	Lavinia Parisi Estimating capability as a latent variable: A Multiple Indicators and Multiple Causes Approach. The example of health
2007, 3.183	Rosa Ferrentino <i>Well-posedness, a short survey</i>
2007, 3.184	Roberto Iorio – Sandrine Labory – Daniele Paci Relazioni tra imprese e università nel biotech-salute dell'Emilia Romagna. Una valutazione sulla base della co-authorship delle pubblicazioni scientifi- che
2007, 3.185	Lavinia Parisi Youth Poverty after leaving parental horne: does parental incombe matter?
2007, 3.186	Pietro Coretto – Christian Hennig Identifiality for mixtures of distributions from a location-scale family with uni- form
2007, 3.187	Anna Parziale Il fitness landscape: un nuovo approccio per l'analisi del federalismo fiscale
2007, 3.188	Christian Di Pietro – Elena L. del Mercato Seminal contributions to the theory of Knowledge and technological change

2007, 3.189	Valeria D'Amato Pricing di Opzioni esotiche: Rassegna Teorica e Strumenti Informatici per il Prezzamento
2007, 3.190	Roberto Iorio – Sandrine Labory – Daniele Paci The Determinants of Research Quality in Italy: Empirical Evidence using Bibliometric Data in the Biotech Sector
2008, 3.191	Luca Romaniello – Roberto Iorio Soddisfazione ed insoddisfazione nel lavoro. Determinanti individuali dell' insoddisfazione lavorativa ed analisi dei fattori di disagio. Un analisi del ca- so del Triveneto
2008, 3.192	Antonio Cortese – Maria Carmela Miccoli L'immigrazione nei paesi dell'Europa mediterranea: il caso del Portogallo
2008, 3.193	Marialuisa Restaino Dropping out of University of Salerno: a Survival Approach
2008, 3.194	Mari Carmela Miccoli Stranieri sempre più numerosi, con figli sempre più istruiti. Le seconde ge- nerazioni nel nostro sistema scolastico

Stampa a cura della C.U.S.L. Cooperativa Universitaria Studio e Lavoro, Via Ponte Don Melillo, Fisciano Finito di stampare il 15 Settembre 2008